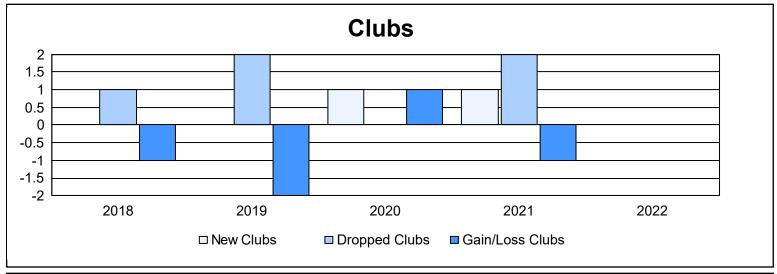
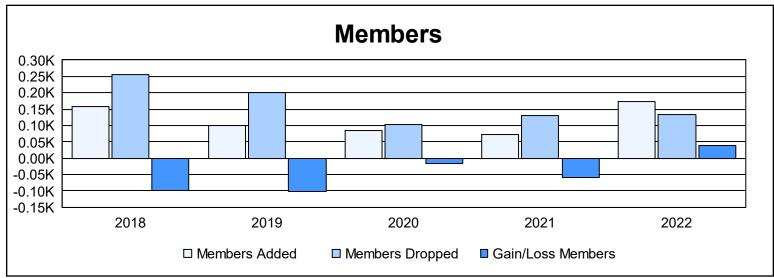
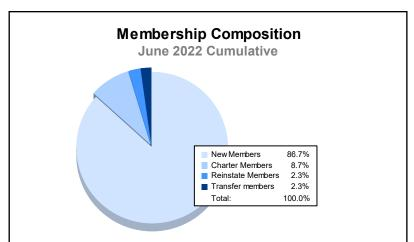
District 12 S

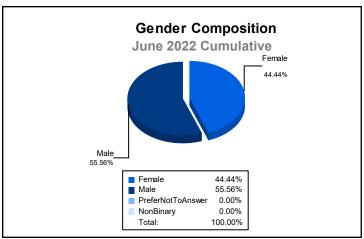
As of June 2022 Cumulative

Year	New Clubs	Dropped Clubs	Gain/ Loss Clubs	New Members	Charter Members	Reinstate Members	Transfer Members	Total Member Added	Total Members Dropped	Gain/ Loss Members
2017-2018	0	1	-1	136	3	11	8	158	256	-98
2018-2019	0	2	-2	93	1	3	3	100	202	-102
2019-2020	1	0	1	44	31	3	8	86	102	-16
2020-2021	1	2	-1	58	7	4	3	72	130	-58
2021-2022	0	0	0	150	15	4	4	173	134	39
Average	0	1	-1	96	11	5	5	118	165	-47









MBR0065 Page 2 of 2 4/10/2023 8:11:47AM